

Weather, Climate and Heat-Cold Injury on the Job Safety & Prevention Review

May 13, 2022 10-10:45
Solid Waste Operators Training (SWOT)
Matt Cahillane, NH DHHS
Timing = 45 mins for content & questions?



Learning Objectives

- Awareness of weather & climate trends
- How the body gains and loses heat
- Health effects of heat & cold
- Review the exposure pathway: hazard->impact
- Prevention & Response
- Relevant regulations

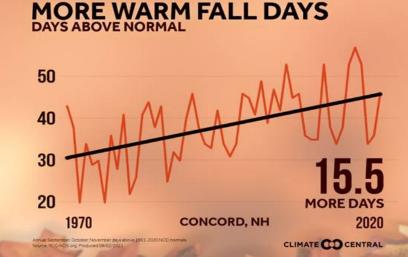


Fewer Days Below Freezing

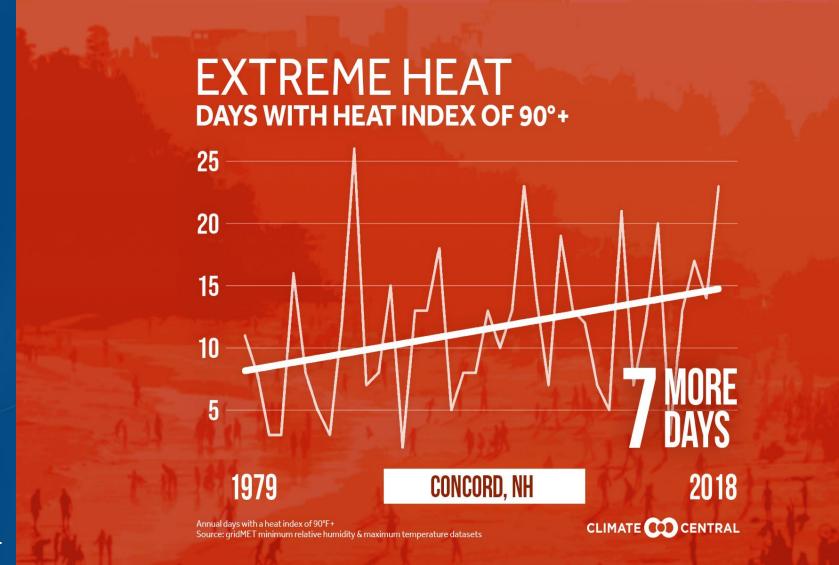


 NH warm season (frost free) has increased by about 22 days in the past 50 years

Source: https://www.climatecentral.org/



More Hot Days over 90



Cold Season Issues

- Cooling off at work & home
- Low body core temp (hypothermia)
- Cold injury to skin & tissues (frostbite)
- Less cognitive performance, less coordination
- Slips and falls on snow & ice
- More vehicle accidents, yet less injuries



Warm Season Issues

- Overheating at work & home
- High body core temp (Hypothermia)
- Heat injury to skin & tissues (sunburn)
- Less cognitive performance/frustration
- Hot weather slips & falls
- Less vehicle accidents, yet more injury/death
- Also consider greater use of alcohol



What Conditions Affect Heat & Cold

The three main environmental factors include:



Air temperature: what the thermometer reads



Wetness: humidity, damp, rain, snow, ice; sweat; wet clothes; water



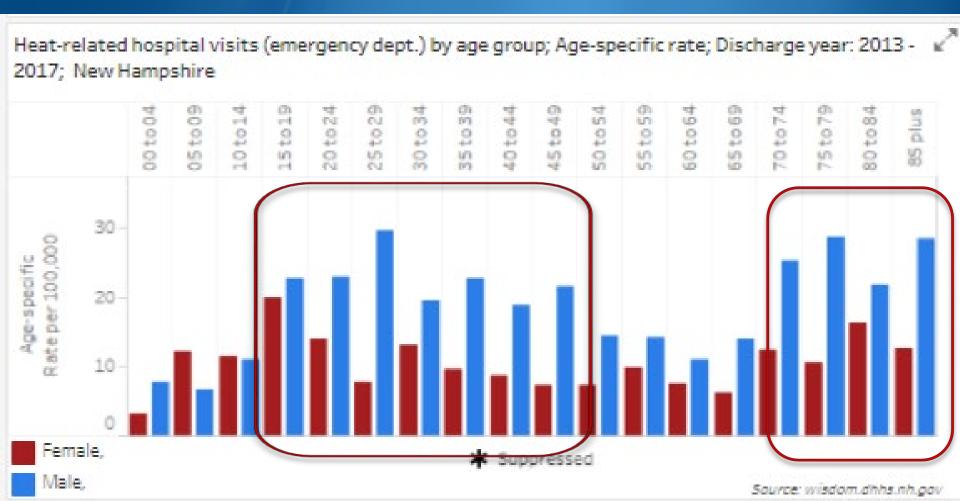
Air movement: wind speed (5 mph+); from outdoor wind, indoor fans, chillers in cold rooms, etc.



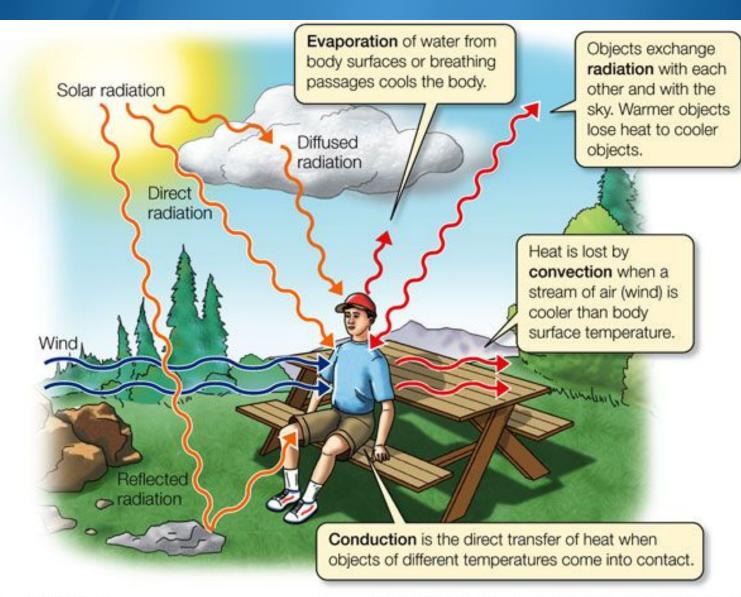
Segue to Heat Injury



NH Heat Injury: Who gets hurt?

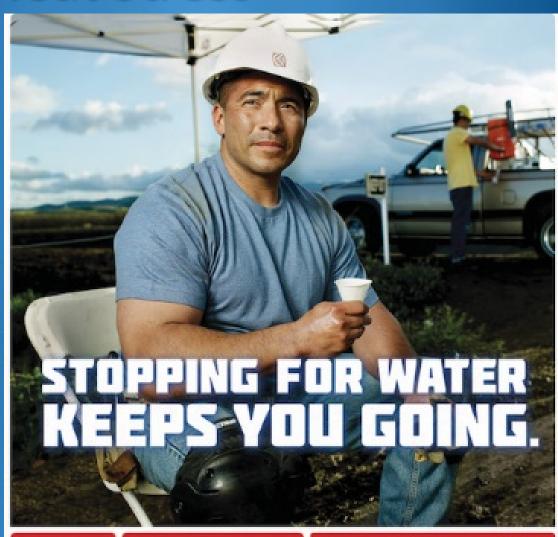


How the Body Gains & Loses Heat



Prevention of Heat Stress

- Shade
- Rest
- Hydration
- Clothing
- Adapt workload over days

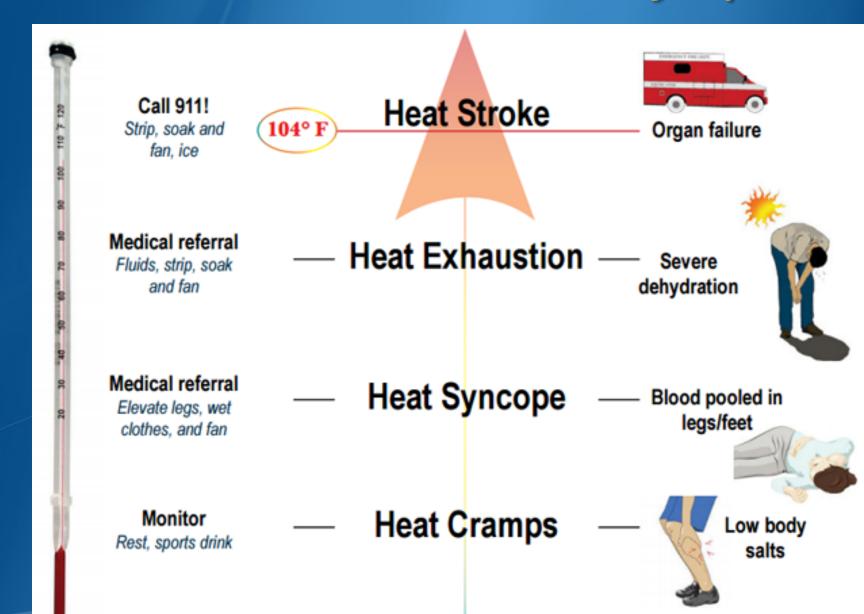




WATER REST SHADE



Treatment of Heat Stress & Injury



Treatment of Heat Exposure





Heat exposure can be dangerous

Signs of a medical emergency!



- Abnormal thinking or behavior
- Slurred speech
- Seizures
- Loss of consciousness

Take these actions

- 1 > CALL 911 IMMEDIATELY
- 2 > COOL THE WORKER RIGHT AWAY WITH WATER OR ICE
- 3 >> STAY WITH THE WORKER UNTIL HELP ARRIVES



Case Study: Lack of Heat Adaptation

Case Study: Hazards of Not Acclimatizing Workers

A 41-year-old construction worker was sawing boards in 93 °F heat. At 5 p.m., the worker collapsed in the parking lot. He was found by another employee. His body temperature was recorded at 108 °F when he was admitted to the hospital. He died the next day. At the time of the incident, the employee had been working for the company for one day. The company had no formal heat stress policy or acclimatization plan.

Lessons Learned

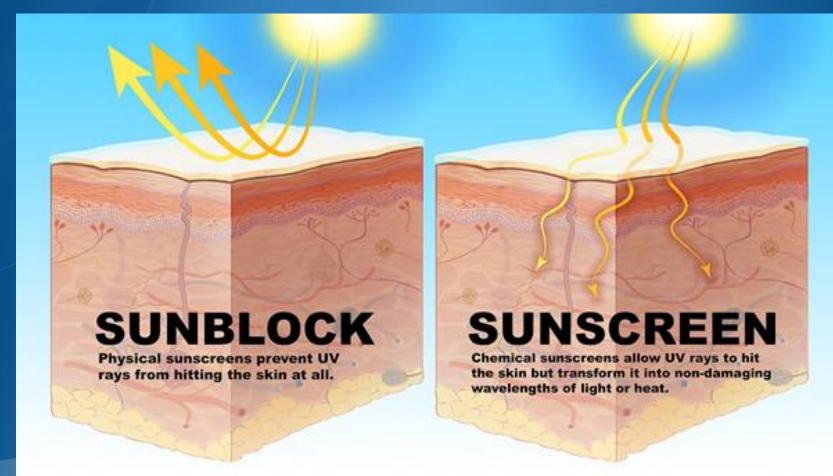
- Heat casualties often occur with new or less experienced employees.
- Deaths from heat stress often occur during the first few days on the job.
- Employers should have heat stress policies, and should implement acclimatization plans.





Sunscreen

- Full shade is the best sunscreen
- Most sunscreens expires after 3 years
- Two types of products: block or screen



Segue To Cold Conditions



NH Cold Injury Statistics, 2021-22

Seasonal Reports

These are emergency department visits reported through AHEDD searching for clinical language associated with heat/cold related injuries and exposure (hyper/hypothermia) and carbon monoxide exposure. The search tool has been validated with ICD-10 codes.

Encounter	Calendar Year	New Detections*	Year to date totals	Clusters
Heat Related				
	2022	0	0	
	2021	-	89	
Cold Related				
	2022	1	61	
	2021	-	115	
CO Exposure				
	2022	1	27	
	2021	-	23	

^{*}New detections are for this reporting period.



How the Body Loses Heat

SWEATING:

Heat loss due to perspiration burns calories

WIND EXPOSURE:

Heat loss from wind cools the air next to skin



BREATHING:

Heat loss from cold air into lungs and warm air out

RADIATION:

Heat loss from exposed skin not reflected back into body

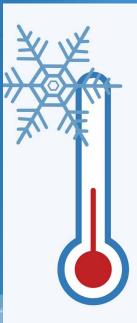
TOUCHING OBJECTS:

Heat loss through contact with a tools or wet materials



Prevention of Cold Injury

- Rest
- Rewarm
- Rehydrate
- Adapt over time
- Stay Fit
- Stay Dry



What are the risk factors for cold stress?

OSHA has identified risk factors that can contribute to cold stress:


- Working in a wet or damp environment
- Wearing clothing that's not appropriate for the temperature
- Being out of shape (poor physical conditioning)
- Being physically exhausted
- Having a predisposing condition, such as hypertension, hypothyroidism or diabetes

Common Symptoms to Watch For

Warning Signs of Hypothermia **Sleepiness** Confusion **Shivering** Difficulty Stiff **Speaking** Muscles



weather.gov/cold



Case Study: Work in a Freezer

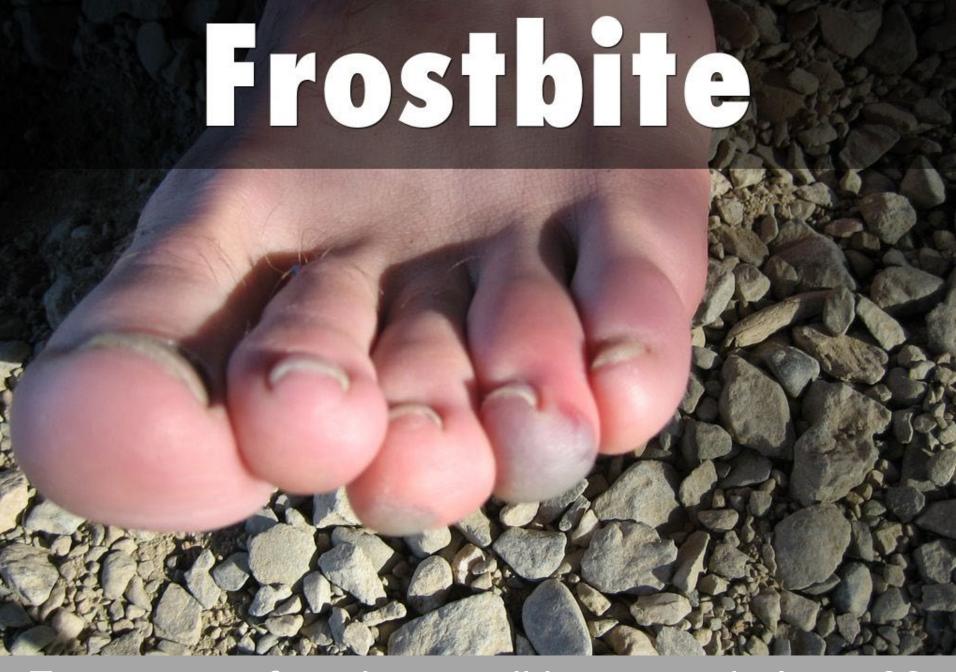


Employee #1 was working in a negative 10 degree F freezer. Although he was wearing gloves, they did not provide adequate protection for his hands. The employee was hospitalized and had partial amputation of two fingers due to frostbite.

Types of Cold Injury

Injury/Illness	Cause	
Low Core Temp (Hypo-thermia)	Occurs when core body temperature decreases to below 95°F	
Deep tissue injury (or frostbite)	Ice crystal formation in skin cells, at or below freezing (32°F)	
Shallow skin injury (or Frost-nip)	Ice crystal formation only in the very outer layer of the skin	
Inflamed skin Injury (or Chilblains)	Mild cold injury due to prolonged exposure to temperatures above freezing (32°F to 60°F)	
Immersion skin injury (or Trench foot)	Exposure of wet feet (or hands, other body areas) to cold temperatures above freezing (32°F to 50°F);	





Exposure to freezing conditions at or below <32

Trench Foot



Can occur at temps. as high as 60F if feet are constantly wet

Risk Factors for Cold Injury

- Previous cold-related injury
- Poor physical conditioning
- Poor nutrition
- Alcohol use
- Certain health conditions or medications



Prevent or Manage workplace cold

Avoid Cold Avoid cold, as feasible (rest, rewarm, hydrate)

Engineering Controls

- Minimize air velocity or fans
- Use wind deflectors and barriers
- Insulate metal handles and bars
- Exit apparatus on inside doors

Administrative Controls

- Training
- Adequate breaks
- Buddy System

Gear & PPE

- Correct design & fit
- Available on site

Prepare: All Hazards Approach

- Three simple steps for all hazards
- Which is most important?



Segue to Legal Protections



US OSHA General Duty Clause

- OSH Act requires employers to comply with hazardspecific safety and health standards.
- Employers must provide their employees with a workplace "free from recognized hazards likely to cause death or serious physical harm..."
- Employers can't substitute Emergency Preparedness Guides or H&S Plans for action on specific hazards
- Public Law 91-596, 12/29/1970



NH Dept of Labor – Safety Law

- LAB 602.01 <u>Safety Programs</u>. Most public sector worksites are required to have a written plan
 - Must include warning, first aid, training, reviews, and a joint loss management committee
- Lab 1403.43 <u>Personal Protective Equipment</u>. The employer shall ensure compliance with the following requirements:
 - (a) The employer shall assess the hazards and provide and require the use of ... PPE
 - (b) Where employees furnish their own PPE, the employer shall be responsible to, assure its adequacy and, to ensure that the equipment is properly maintained and in a sanitary condition;

Summary

- Working in extreme temperatures can result in mild or severe heat or cold injury
- Cold conditions can also lead to indirect injury, via slips, falls and accidents
- Temperature is important, although changes in wetness and wind speed can increase risk
- Know the symptoms & signs of cold injury
- Plan for the cold, and use workplace controls to find avoid cold injury



For more information:

Matt Cahillane
DHHS Climate and Health Program
603-271-4072
mcahilla@dhhs.state.nh.us

Or visit our website www.dhhs.nh.gov/dphs/climate/





End of slides

